

Infinity FA2i Dual-Purpose Air Winches

1,445-2,000 kg (3,180-4,400 lb)

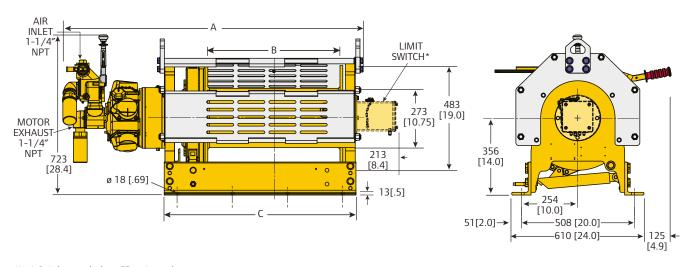




Infinity FA2i Dual-Purpose Air Winches

1,445-2,000 kg (3,180-4,400 lb)

Ingersoll Rand Dual Purpose winches are designed to maximize the use of your equipment. They combine the time-tested, rugged durability of our standard Infinity winches with enhanced safety features for lifting personnel. In environments where dedicated Man Rider® winches are not required, Ingersoll Rand Dual Purpose winches offer you the versatility to lift people and material with one winch. Often copied, but never equaled, count on Ingersoll Rand Dual Purpose winches to get the job done.

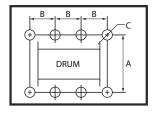


*Limit Switches standard on -CE versions only.

Dimensions shown are mm. Dimensions in Brackets [] are inches. Dimensions are subject to change. Contact factory for certified drawings.

Model	A mm (in)	B mm (in)	C mm (in)
FA2i-MR8MK1G**	935 (36.8)	203 (8)	478 (18.8)
FA2i-MR12MK1G**	1,036 (40.8)	305 (12)	579 (22.8)
FA2i-MR16MK1G**	1,138 (44.8)	406 (16)	681 (26.8)
FA2i-MR20MK1G**	1,240 (48.8)	508 (20)	782 (30.8)
FA2i-MR24MK1G**	1,341 (52.8)	610 (24)	884 (34.8)

Bolt Pattern



Model	Bolt Down "A" Dimension	Bolt Down "B" Dimension	Bolt Down "C" Dimension	# of Bolt Holes
FA2i-MR8MK1G**	508 (20.0)	178 (7.0)	18 (0.69)	6
FA2i-MR12MK1G**	508 (20.0)	229 (9.0)	18 (0.69)	6
FA2i-MR16MK1G**	508 (20.0)	191 (7.5)	18 (0.69)	8
FA2i-MR20MK1G**	508 (20.0)	229 (9.0)	18 (0.69)	8
FA2i-MR24MK1G**	508 (20.0)	254 (10.0)	18 (0.69)	8







Press Roller



Optional overload with E-stop standard on -CE units

General Performance (Personnel Lifting). Performance based on a 8:1 design factor									
		Line Pull Capacity		Line Speed					
Model	First Layer kg (lb)	Mid Drum kg (lb)	Top Layer kg (lb)	First Layer m/min (fpm)	Mid Drum m/min (fpm)	Top Layer m/min (fpm)			
FA2i-MR24MK1G	2,153 (4,740)	1,800 (3,970)	1,445 (3,180)	21 (68)	22 (71)	23 (75)			
General Performance (Utility Lifting). Performance based on a 5:1 design factor									
FA2i-MR24MK1G	2,980 (6,600)	2,490 (5,500)	2,000 (4,400)	17 (55)	16 (52)	16 (52)			

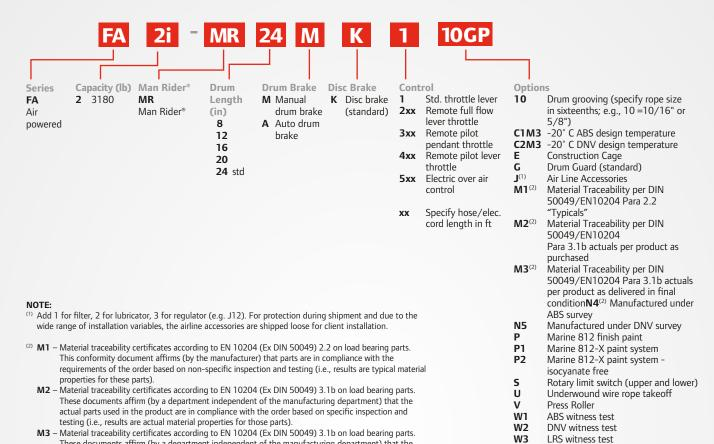
General Characteristics (Personnel Lifting). Performance at 6.3 bar (90 psi) air inlet pressure with the motor running									
	Motor		Air Consumption with Rated Load	Air Volume Needed to Move Rated Load at Top Layer	Sound Level as per EN 14492-1	Net Weight			
Model	kW (hp)	m/min (f/fpm)	m³/min (ft³/min)	3 m (10 ft)	dB(A)	kg (lb)			
FA2i-MR24MK1G	6.7 (9)	23 (75)	8 (280)	1.0 (37.3)	87	420 (925)			
General Characteristics (Utility Lifting). Performance at 6.3 bar (90 psi) air inlet pressure with the motor running									
FA2i-MR24MK1G	6.7 (9)	16 (51)	8 (280)	1.5 (54.9)	87	420 (925)			

Drum Capacity (Po	ersonnel Liftin	g)									
	Minimum Rope Breaking Force ⁽¹⁾	Recom- mended Rope Diameter		Drum Capacity per Layer ⁽²⁾ m (ft)						Max. Rope Storage Capacity ⁽³⁾	
Model	kN (lbs)	mm (in)	Layer 1	Layer 2	Layer 3	Layer 4	Layer 5	Layer 6	Layer 7	Layer 8	m (ft)
FA2i-MR24MK1G	113 (25,440)	13 (1/2)	41 (138)	86 (289)	135 (450)	187 (624)	242 (809)	301 (1,006)	364 (1,214)	430 (1,435)	430 (1,435)
Drum Capacity (Utility Lifting)											
FA2i-MR24MK1G	97.9 (22,000)	13 (1/2)	41 (138)	86 (289)	135 (450)	187 (624)	242 (809)	301 (1,006)	364 (1,214)	430 (1,435)	430 (1,435)

⁽¹⁾ Recommended minimum breaking force of wire rope based on top layer line pull rating.
(2) Drum Capacity is based on tightly wound wire rope and 1/2" freeboad from the top of the flange to the top layer. Recommended drum working capacity is 80% of values shown.

 $^{^{\}mbox{\scriptsize (3)}}$ Max storage capacity is tightly wound with no freeboard.

How to Order



These documents affirm (by a department independent of the manufacturing department) that the

testing (i.e., results are actual material properties for those parts in a finished, as delivered condition).

actual parts used in the product are in compliance with the order based on specific inspection and





For More Information www.ingersollrandproducts.com/lifting lifting@irco.com

W4

-CE

Client witness of load test

provided on lever throttle

Machinery

Overload protector with E-Stop

Compliance with the European

Directive and EN14492-1 for power driven winches



Ingersoll Rand, IR, the IR logo and Impactool are trademarks of Ingersoll Rand, its subsidiaries and/or affiliates. All other trademarks are the property of their respective owners. Nothing contained on these pages is intended to extend any warranty or representation, expressed or implied, regarding the product described herein. Any such warranties or other terms and conditions of sale of products shall be in accordance with Ingersoll Rand's standard terms and conditions of sale for such products, which are available upon request. Product improvement is a continuing goal at Ingersoll Rand. Designs and specifications are subject to change without notice or obligation. Unless otherwise noted this equipment is not designed for transporting people or lifting loads over people. It is the user's responsibility to determine the suitability of this product for any particular use and to check compliance with applicable regulations. Before installation, see maintenance and operations manual for additional warnings and precautions